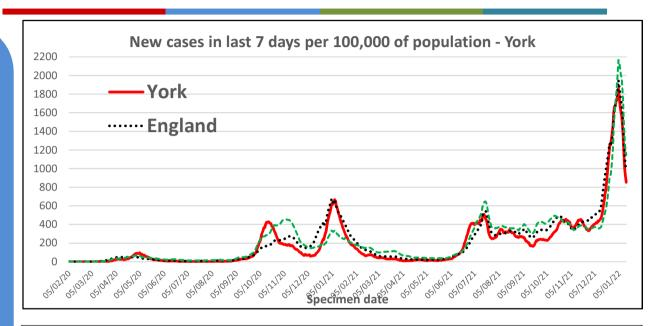
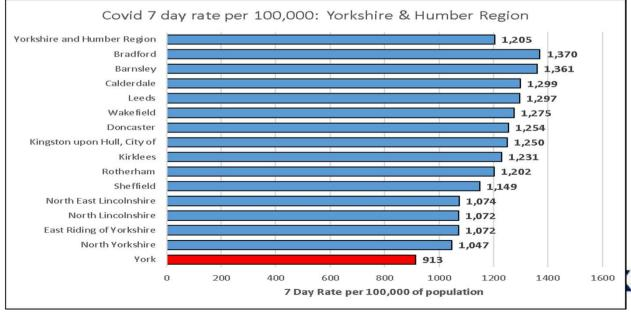
# Covid-19 Update 19.1.22



## 7 Day Incidence rates per 100,000

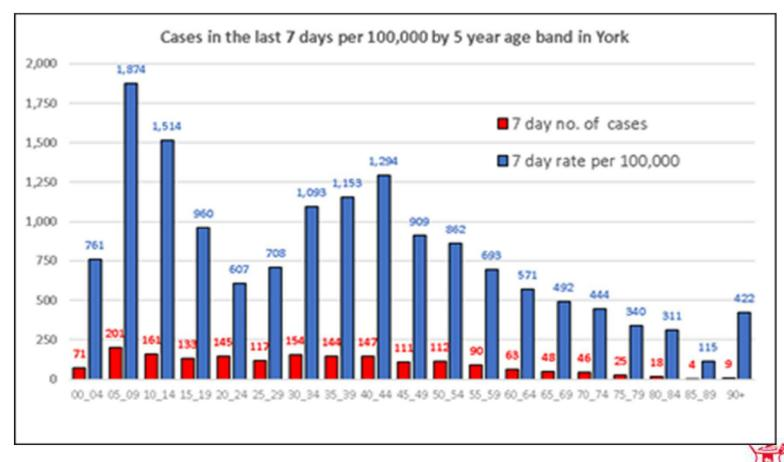
The provisional rate of new Covid cases per 100,000 of population for the period 11.1.22 to 17.1.22 in York is **839.3** (1,771 cases). (Using data published on Gov.uk on 19.1.22). The latest official "validated" rate of new Covid cases per 100,000 of population for the period 8.1.22 to 14.1.22 in York was **853** (1,800 cases). The national and regional averages at this date were 986.2 and **1,146.6** respectively (using data published on Gov.uk on 19.1.22).





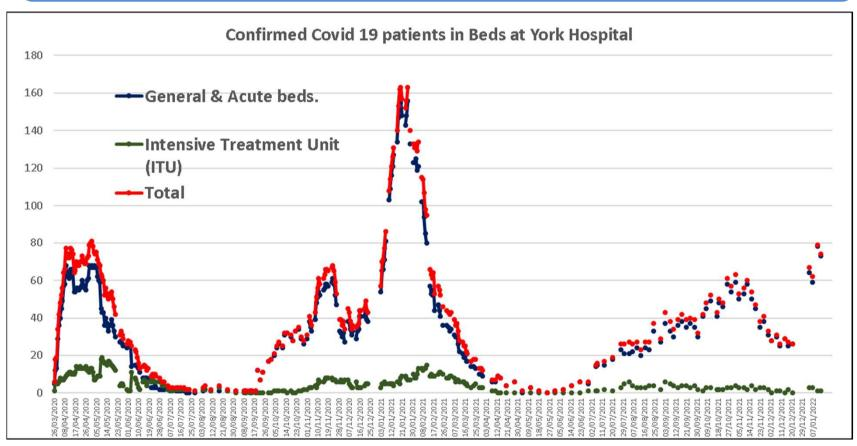
## Rates by Age Band

Case rates are currently highest in the following age ranges: 5-9 (1,874 per 100,000); 10-14 (1,514); 40-44 (1,294) and 35-39 (1,153).



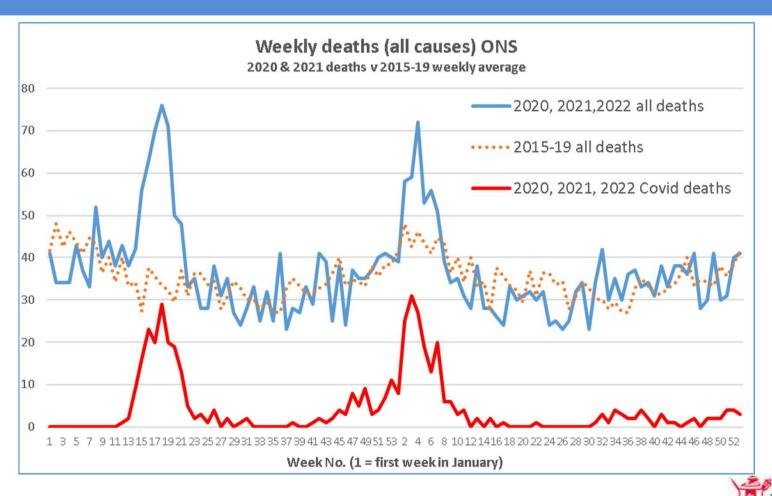
# **Covid Patients in York Hospital**

As at 18.1.22 there were 77 people with Covid in a General / Acute bed and 3 in ITU.



## Covid Deaths and Excess Deaths - ONS

There have been 172 'excess deaths' in York since the start of the 2020 (using the 2015-2019 weekly average number of deaths as the comparator)



## Care Homes and Schools

#### **Cases in Residential Care Settings**

As at 19.1.22 there were **15** care homes in the CYC area with confirmed Covid-19 infection (at least 1 case of either a staff member or resident).

The latest 'outbreak' (2+ cases of either a staff member or resident) in a residential care setting in York was reported by PHE on **12.1.22** (1 home).

## Cases amongst School Aged Children

In the 7 days up to 17.1.22 there were **515** children of primary or secondary school age who tested positive across 61 schools.

(The time period relates to the dates when the positive cases were uploaded onto the local database from the DPH line listing rather then test specimen date).



## Vaccines Summary

#### Vaccinations for People aged 16+ (1st and 2nd dose)

- As at 17.1.22 a total of **157,774** CYC residents aged **16+** have had the first dose of the vaccine. This represents **88.5%** of the estimated (**16+**) population of York.
- As at 17.1.22 a total of **150,813** CYC residents aged **16+** have had both doses of the vaccine. This represents **84.6%** of the estimated (**16+**) population of York .

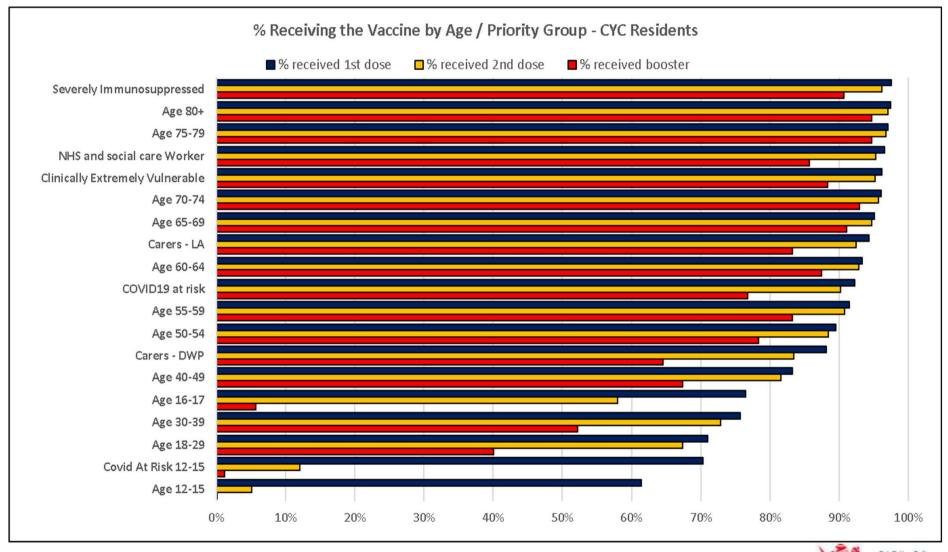
### Vaccinations for People aged 12-15 (1st dose only)

• As at 17.1.22 a total of **5,313** CYC residents aged **12-15** have had the first dose of the vaccine. This represents **63.4%** of the estimated (**12-15**) population of York.

#### **Booster Vaccinations**

 As at 17.1.22 a total of 120,797 eligible CYC residents have received the booster vaccine. This represents 69.3% of the estimated (18+) population of York.

# Vaccinations – By Age / Category



# Vaccinations – By Ward

